



What are the SATs?



- End of Key Stage 2 Statutory Assessment Tests
- SATs are just one way in which schools assess children's attainment in three core subjects: maths, reading and spelling, punctuation and grammar. Less formal assessments take place from the minute your children enter an educational setting. SAT scores get sent to secondary schools alongside teacher assessments and lots of other important information about your children.
- > This Year 6 cohort did not sit the KSI SATs because of the pandemic.

Our ethos



- It is our duty to prepare your children for these assessments so they can achieve their potential and access the secondary curriculum confidently.
- We are proud to be in the minority of schools that maintain a broad and balanced curriculum, recognising the value of all subjects. After all, we have some excellent artists, historians, scientists, geographers, dancers, gymnasts and sportsmen/women in our Year 6 cohort. However, just as an athlete would train before an event, we will obviously begin to focus on the core subjects more intensely as we approach the official assessment week.
- We constantly reiterate to the children that we value our whole school learning dispositions (perseverance, independence, risk taking, challenge, ownership, independence and reflectiveness) more than we do the actual SAT scores themselves. Progress, rather than attainment, is celebrated.
- Goosewell children tend to approach the SATs confidently and happily because they are well-prepared and know their efforts are valued above all else.

How are we preparing How are we preparing Kise To Greatness Coosewell Primary Academy Rise To Greatness Coosewell Primary Academy Coosewell Primary Academy Rise To Greatness Coosewell Primary Academy Primary Academy

- Many rigorous systems are in place to support your children:
- Teachers have regular meetings with the Senior Leadership Team to analyse assessment data (from tests as well as classroom work) in order to track all children's progress and identify areas for development.
- Additional interventions take place within the school day.
- Early Bird sessions have already commenced three mornings a week. If your child were to attend each of the thirty-five sessions on offer, they would benefit from just over twenty-three hours of extra support!
- We have welcomed Miss Watts into the Year 6 teaching team to enable us to teach in smaller groups in the mornings, allowing teachers to spend more time with each child.

SATs: key dates



- SATs will take place between Monday 13th and Thursday 16th May 2024.
- The children have already experienced three assessment weeks and a fourth will take place next term so they will be fully prepared.

<u>Timetable</u>

- ➢ Monday I3th May: SPaG
- Tuesday 14th May: Reading
- Wednesday 15th May: Maths 1 (Arithmetic) and Maths 2 (Reasoning)
- Thursday 16th May: Maths 3 (Reasoning)


SPaG SAT



- Paper I (punctuation and grammar) 45 minutes to answer
 50 questions (50 marks)
- Paper 2 children are tested on 20 spellings which follow the patterns taught throughout the year (20 marks).

How can I help?

- Help your child learn weekly spellings.
- Take copies of the word lists and the spellings which have come up in previous papers.
- Useful books…






Reading SAT

- One paper
- ➢ 60 minutes
- > 3 texts
- Skills: fact retrieval/ vocabulary/ inferences/ sequencing/ summarising
- P.E.E: point/ evidence (quotes)/ explain

How can I help?

- Read daily with your child.
- > Encourage your child to sit AR quizzes regularly.
- Useful books…



Goosewell Primary Academy Rise To Greatness

Maths SAT

- Paper I Arithmetic 30 minutes (40 marks)
- Paper 2 Reasoning 40 minutes (35 marks)
- Paper 3 Reasoning 40 minutes (35 marks)

How can I help?

- Support your child with My Maths homework.
- Ensure your child knows multiplication facts to 12 X 12 randomly and at speed. Use Times Table Rock Stars.
- White Rose Maths videos –

'Parents and Pupils' 'Home Learning' 'Year 6'









Assessment in writing

- The children are familiar with the standards and know what they need to do to be judged as 'working towards', 'expected' or 'greater depth'.
- > We have been busy generating evidence in books.
- Please take a copy of the writing assessment grid we use to assess.



WTS: Write for a range of purposes.

EXS: Write effectively for a range of purposes and audiences, selecting language that shows good awareness of the reader (e.g. the use of the first person in a diary; direct address in instructions and persuasive writing).

[From Y6 PoS: this must include examples of more formal writing.]

GDS: Write effectively for a range of purposes and audiences, selecting the appropriate form and drawing independently on what they have read as models for their own writing (e.g. literary language, characterisation, structure).

WTS: In narratives, describe settings and characters.

EXS: In narratives, describe settings, characters and atmosphere.

EXS: Integrate dialogue in narratives to convey character and advance the action.

WTS: Use paragraphs to organise ideas.

WTS: In non-narrative writing, use simple devices to structure the writing and support the reader (e.g. headings, sub-headings, bullet points).

EXS: Use a range of devices to build cohesion (e.g. conjunctions, adverbials of time and place, pronouns, synonyms) within and across paragraphs.

From PoS: Make choices in drafting and revising writing, showing understanding of how these enhance meaning.

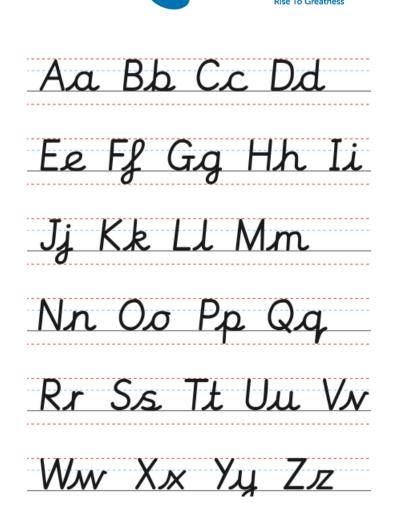
From PoS: Proof read for spelling, punctuation and grammatical errors (e.g. subject/verb agreements, tense use).

IAR	EXS: Select vocabulary and grammatical structures that reflect what the writing requires, doing this mostly appropriately (e.g. using contracted forms in dialogues in narrative; using passive verbs to affect how information is presented; using modal verbs to suggest degrees of possibility).		
GRAMMAR	EXS: Use verb tenses consistently and correctly throughout their writing.		
GR	GDS: Distinguish between the language of speech and writing and choose the appropriate register.		
	GDS: Exercise an assured and conscious control over levels of formality, particularly through manipulating grammar and vocabulary to achieve this.		
	WTS: Use mostly correctly	capital letters. full stops.	
z		question marks.	
91		commas for lists.	
NA.		apostrophes for contraction.	
PUNCTUATION	_	f punctuation taught at key stage 2 mostly d commas and other punctuation to indicate	
4	semi-colons, dashes, d	f punctuation taught at key stage 2 correctly (e.g. colons, hyphens) and, when necessary, use such o enhance meaning and avoid ambiguity.	

	punotadaon providory to ormanoo moaning and arola amorgany.
TRANSCRIPTION	WTS: Spell correctly most words from the year 3 / year 4 spelling list, and some words from the year 5 / year 6 spelling list.
	EXS: Spell correctly most words from the year 5 / year 6 spelling list, and use a dictionary to check the spelling of uncommon or more ambitious vocabulary.
	WTS: Write legibly.
	EXS: Maintain legibility in joined handwriting when writing at speed.

Handwriting

- To achieve the expected standard, children must 'maintain legibility in joined handwriting when writing at speed'.
- Handwriting is taught constantly but there simply isn't enough time in the school day for it to be a massive focus.
- Goosewell children use a cursive font.
- Please provide your child with a blue pen if they don't like the ones the school provides.



Goosewell



- Each year, once the SAT papers have been marked, the government decide on the number of raw marks required to reach the Year 6 standard.
- All raw scores are then converted into scaled scores. The expected standard for Year 6 (by the official SATs in May) is a scaled score of 100.
- Therefore, a scaled score of 99 does not necessarily mean that a child is one test mark away from 100: they could be up to 5 test marks away. Each year the conversions vary slightly.

Understanding scaled scores

On the following pages, you can see how the raw scores were converted into scaled scores for each of the subjects.

Scaled Scores (SS)

A scaled score of less than 100 means you are working towards the expected standard.

A scaled score of **100 to 109** means you are **working at the expected standard**.

A scaled score of **110 or more** means you are **working at a greater depth standard**.

English reading

Raw score	Scaled score				
0-2	No scaled score				
3	82				
4	83				
5	84				
6	86				
7	87				
8	88				
9	89				
10	90				
11	91				
12	92				
13	92				
14	93				
15	94				
16	95				
17	95				
18	96				
19	97				
20	97				

Raw score	Scaled score			
21	98			
22	99			
23	99			
24	100			
25	101			
26	101			
27	102			
28	103			
29	103 104 105 105			
30				
31				
32				
33	106 107			
34				
35	108			
36	108			
37	109			
38	110			
39	111			
40	112			

Raw score	Scaled score				
41	113				
42	114				
43	115				
44	116 118 119				
45					
46					
47	120				
48	120				
49	120				
50	120				

Mathematics

Raw score	Scaled score			
0-2	No scaled score			
3	80			
4	80			
5	80			
6	81			
7	82			
8	83			
9	83			
10	84			
11	85			
12	85			
13	86			
14	86			
15	87			
16	88			
17	88			
18	88			
19	89			
20	89			
21	90			
22	90 91			
23				
24	91 91			
25				
26	92			
27	92			
28	92			
29	93			
30	93			
31	93			
32	93			
33	94			
34	94			
35	94			
36	95			
37	95			
38	95			
39	95			
40	96			

Raw score	Scaled score			
41	96			
42	96			
43	97			
44	97			
45	97			
46	97			
47	98			
48	98			
49	98			
50	98			
51	98			
52	99			
53	99			
54	99			
55	99			
56	100			
57	100			
58	100			
59	100 101			
60				
61	101			
62	101 101 101 102			
63				
64				
65				
66	102			
67	102			
68	102			
69	103			
70	103			
71	103			
72	103			
73	104			
74	104			
75	104			
76	104			
77	105			
78	105			
79	105			
80	105			

Raw score	Scaled score				
81	106				
82	106				
83	106				
84	106				
85	107				
86	107				
87	107				
88	108				
89	108				
90	108				
91	109				
92	109				
93	109				
94	110 110				
95					
96	110				
97	111 111 112				
98					
99					
100	112				
101	113				
102	113				
103	114				
104	115				
105	116				
106	117				
107	118				
108	119				
109	120				
110	120				

English grammar, punctuation and spelling

Raw score	Scaled score			
0-2	No scaled score			
3	80			
4	81			
5 6	82			
6	83			
7	84			
8	85			
9	85			
10	86			
11	87			
12	88			
13	88			
14	89			
15	90			
16	90			
17	91			
18	91			
19	92			
20	92			
21	93			
22	93			
23	94			
24	94			
25	95			

Raw score	Scaled score			
26	95			
27	96 96			
28				
29	97			
30	97			
31	97			
32	98			
33	98			
34	99			
35	99			
36	100			
37	100 101			
38				
39	101 101 102			
40				
41				
42	102			
43	103			
44	103			
45	104			
46	104			
47	105			
48	105			
49	106			
50	107			

Raw score	Scaled score			
51	107			
52	108 108			
53				
54	109			
55	110			
56	110			
57	111			
58	112			
59	112			
60	113 114 115 116			
61				
62				
63				
64	117			
65	119			
66	120			
67	120			
68	120			
69	120			
70	120			

Year 6 Individual Assessment Tracker

Each year, once the SAT papers are marked, the government decide on the number of raw marks required to reach the Year 6 standard. All raw scores are then converted into scaled scores. The expected standard for Year 6 (by the official SATs in May) is a scaled score of 100. Please see the information to the right.

Therefore, a scaled score of 99 does not necessarily mean that a child is one test mark away from 100: they could be up to 5 test marks away. Each year the conversions vary slightly.



Scaled Scores (SS)

A scaled score of less than 100 means you are working towards the expected standard.

A scaled score of 100 to 109 means you are working at the expected standard.

A scaled score of 110 or more means you are working at a greater depth standard.

Reading

September		November		January		March	
Raw Score /50	Scaled Score						

Spelling, Punctuation & Grammar

September				November					Jan	uary		March				
PaG /50	Spelling /20	Total /70	SS	PaG /50	Spelling /20	Total /70	SS	PaG /50	Spelling /20	Total /70	SS	PaG /50	Spelling /20	Total /70	SS	

<u>Maths</u>

Paper 1: Arithmetic Paper 2: Reasoning Paper 3: Reasoning

September					November					January					March				
P1 /40	P2 /35	P3 /35	Total /110	SS	P1 /40	P2 /35	P3 /35	Total /110	SS	P1 /40	P2 /35	P3 /35	Total /110	SS	P1 /40	P2 /35	P3 /35	Total /110	SS

How can I help my child during SAT week?

- Encourage your child to do their best but don't put pressure on them.
- Early nights
- Refreshing showers
- Good breakfasts

A





- Arrive at school on time
- Energy snacks for after or between tests







Future dates for the diary...

> PGL Barton Hall residential: Wednesday 10th – Friday 12th July



- Year 6 production: TBC
- Secondary transition days TBC once Plymstock School confirm a date





